

RTD®

Application Procedures

Use BreakDownTM/MC Odor Eliminator Concentrate to treat malodors on carpet and hard surfaces.





For daily cleaning: use a spray bottle or mop and bucket to apply the use-solution to a surface, let the product dwell for best performance. For deodorizing: spray directly onto floors, urinals, toilets, trash receptacles and other surfaces. For use as a carpet spotter, apply to carpet, agitate and rinse with water. Do not spray into the air or use as an air freshener.

Use Extraction Rinse SC to flush out and remove detergent residues that cause resoiling.









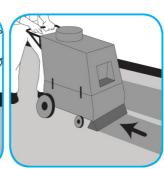
Extract carpet and groom with a clean carpet rake or stiff synthetic broom. Allow to dry.

Heavy Duty Prespray Plus is a pH neutral cleaner for prespraying to loosen heavily soiled carpets.





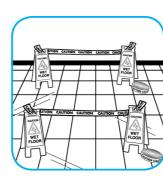




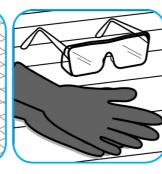
Vacuum area first. Spray carpet and agitate with a carpet rake, extractor brush, shampoo brush or bonnet. Extract and allow to dry.

Use Pro Strip™ SC High Efficiency Floor Stripper to remove existing floor finish.









Blockade areas to be stripped. Floors will become very slippery when stripper is applied. Exercise caution.

Questions: 1-800-558-2332

Always wear personal protective equipment.

