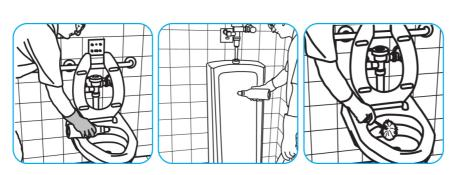


# **Application Procedures**



#### Use Crew Clinging Toilet Bowl Cleaner to clean and disinfect toilets and urinals.



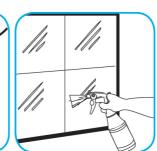
Apply product to toilet bowl side or to urinal surfaces. Scrub entire unit, especially under the rim at water outlets. Wait one minute, then flush.

#### Use Glance® NA Glass and Multi-Purpose Cleaner to clean mirror, chrome and glass surfaces.







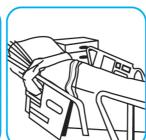


Spray onto surface. Wipe with a clean cloth or towel.

## Use Oxivir® 1 one-step cleaner disinfectant to wipe hard, non-porous surfaces.









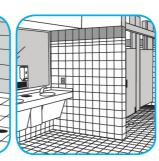
Pull wipe from canister, wipe surfaces, allowing them to stay wet for one minute. Allow to air dry or rinse according to use instructions on some surfaces.

### UseCrew®Tile and GroutRejuvenatorto remove soap scum, stains and hard water deposits.









Spray cleaner using full strokes 6–8" from the surface. Wait until stains disappear and wipe excess with a cloth or sponge, rinse the area thoroughlywith cold water. Fortough stainsapply the cleaner and agitate the area with a stiff bristled brush, let the cleaner stand for 15 minutes. Rinse with cold water and repeat as needed.

Questions: 1-800-558-2332