

Application Procedures

Use EasyWipe for streamlined, effective surface cleaning and disinfection.

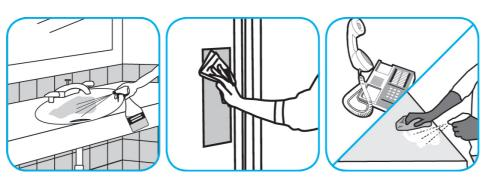




Remove bucket lid. Add 16 oz of disinfectant or cleaner solution to an empty EasyWipe System container. Place a new roll of EasyWipe wipes into the container to absorb the solution. After one minute for the initial solution to be absorbed, add an additional 48 oz of selected chemical solution (64 oz total) to container. Feed wipes from center of roll through lid opening. Close lid. Dispense wipe and clean surfaces. If wipe is too wet, squeeze excess on surface to be cleaned. Dispose of visibly soiled wipes. Dispense a new wipe when moving to clean a different surface.



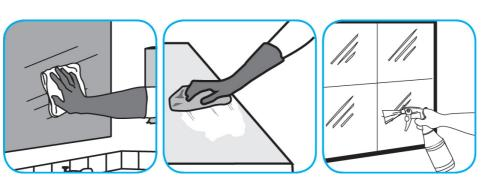
Use Oxivir® Five 16 Concentrate One Step Disinfectant Cleaner to clean and disinfect hard, non-porous surfaces.



Apply use solution. Let stand for 5 minutes. Wipe or allow to air dry.



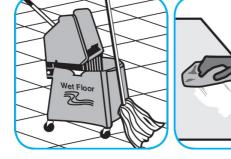
Use Glance® HC Glass and Multi-Surface Cleaner to clean mirrors, chrome and glass surfaces.



Spray onto surface. Wipe with a clean cloth or towel.



Use Stride® Citrus HC Neutral Cleaner to clean floors and other hard surfaces.







Fill mop bucket, spray bottle or automatic scrubbing machine from dispenser. Apply to surfaces to be cleaned. For auto scrubber use, trail mop behind machine to pick up any excess solution. Allow to dry.

Questions: 1-800-558-2332

Always wear personal protective equipment.