

J-Fill® Application Procedures



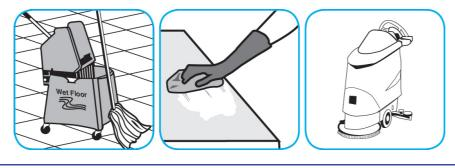
non-porous surfaces.

Apply use solution. Let stand for 5 minutes. Wipe or allow to air dry.

Use Stride® Citrus HC Neutral Cleaner to clean floors and other hard surfaces.

Use Oxivir® Five 16 Concentrate One Step Disinfectant Cleaner to clean and disinfect hard,

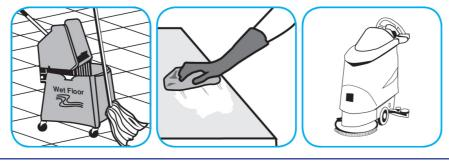




Fill mop bucket, spray bottle or automatic scrubbing machine from dispenser. Apply to surfaces to be cleaned. For auto scrubber use, trail mop behind machine to pick up any excess solution. Allow to dry.



Use GP Forward® SC General Purpose Cleaner to clean any water-safe surface.



Fill mop bucket, spray bottle or automatic scrubbing machine from dispenser. Apply to surfaces to be cleaned. For auto scrubber use, trail mop behind machine to pick up any excess solution. Allow to dry.




Use Glance® HC Glass and Multi-Surface Cleaner to clean mirrors, chrome and glass surfaces.



Spray onto surface. Wipe with a clean cloth or towel.



Use Spitfire® SC Power Cleaner to clean most heavily soiled, hard surfaces.



Spray onto hard surface. Allow to penetrate and lift soils. Wipe with a clean cloth. Requires no rinsing. Do not use on glass, aluminum and water-based paint.

Questions: 1-800-558-2332

Always wear personal protective equipment.

 \odot 2018 Diversey, Inc. All Rights Reserved. * The hummingbird and wing shape logo is a trademark of Diversey, Inc.