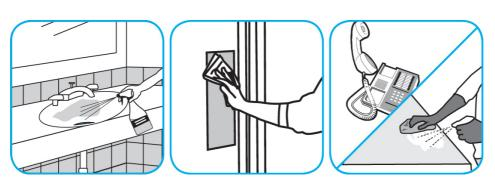


Application Procedures



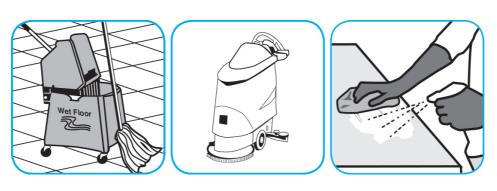
Use Virex® Plus One-Step Disinfectant Cleaner and Deodorant to clean restroom toilets, sinks, floors and walls.



Apply use-solution to hard, nonporous surfaces. Thoroughly wet surface with a cloth, mop, sponge, sprayer or by immersion. Allow to remain wet for 3 minutes. Wipe dry or allow to air dry.



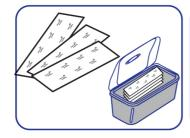
Use ProminenceTM/MC Heavy Duty Cleaner to remove soil from floors without dulling the appearance of the floor finish.



Dilute with cold water. For daily cleaning, use a spray bottle, mop and bucket or fill auto scrubber and use red pads. For Deep Scrubbing, fill auto scrubber and use green or blue pads. Pick up soil and excess cleaner with a tightly wrung out cleaning mop or cloth.

Use EasyMop Single-use Microfiber Mop for high-efficiency cleaning on all types of surfaces.









Remove mops from packaging and place them on their sidein the mop box. Using measuring jug, dampen dry mops with recommended quantity of cleaning solution. Dosing instructionsto pre-wet mops: 110 mL per 40 cm mop, 25 mops 88 oz.(0.69 gallons). Attach the mop to the mop head andcommence cleaning.

Questions: 1-800-558-2332

