

Application Procedures

non-porous surfaces.





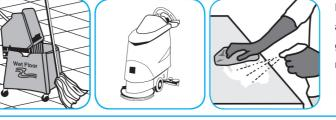


Apply use solution. Let stand for 5 minutes. Wipe or allow to air dry.



Use ProminenceTM/MC Heavy Duty Cleaner to remove soil from floors without dulling the appearance of the floor finish.

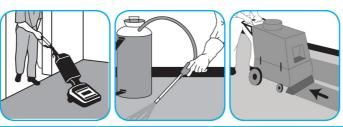
Use Oxivir® Five 16 Concentrate One Step Disinfectant Cleaner to clean and disinfect hard,



Dilute with cold water. For daily cleaning, use a spray bottle, mop and bucket or fill auto scrubber and use red pads. For Deep Scrubbing, fill auto scrubber and use green or blue pads. Pick up soil and excess cleaner with a tightly wrung out cleaning mop or cloth.

Heavy Duty Prespray Plus is apH neutral cleaner for prespraying to loosen heavily soiled carpets.





Vacuum area first. Spray carpet and agitate with a carpet rake, extractor brush, shampoo brush or bonnet. Extract and allow to dry.

Use GP Forward® General Purpose Cleaner to clean any water-safe surface.

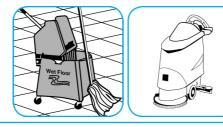




Fill mop bucket, spray bottle or automatic scrubbing machine from dispenser. Apply to surfaces to be cleaned. For autoscrubber use, trail mop behind machine to pick up any excess solution. Allow to dry.

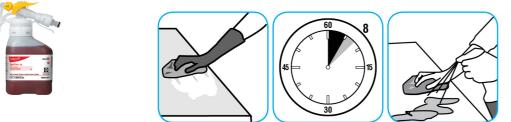
Use Revive® Plus SC Maintainer/Rejuvenator daily to clean/maintain floors.







Fill mop bucket or autoscrubber from dispenser. Apply with mop or scrub floor with red pad or equivalent. Trail mop behind scrubber. Do not rinse the floor. Let floor dry completely.



Spray onto hard surface. Allow to penetrate and lift soils. Wipe with a clean cloth. Requires no rinsing. Do not use on glass, aluminum and water-based paint.

Questions: 1-800-558-2332

Always wear personal protective equipment.

© 2015 Sealed Air Corporation. All Rights Reserved.